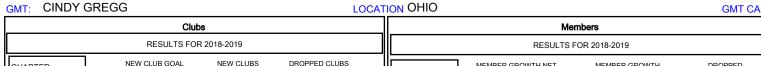


MONTHLY MEMBERSHIP PROGRESS REPORT

District 13 OH7

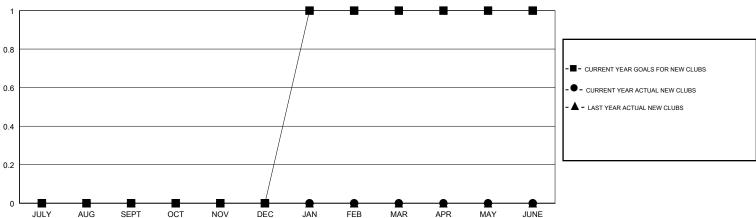
Results as of: 03/31/2019



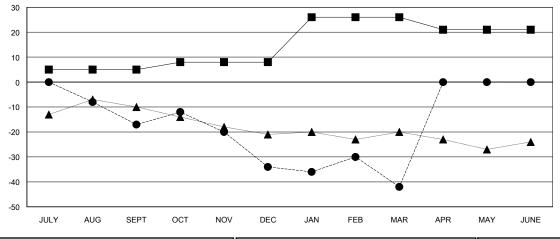
Clubs RESULTS FOR 2018-2019					
JULY/AUG/SEPT	0	0	0		
OCT/NOV/DEC	0	0	1		
JAN/FEB/MAR	1	0	0		
APR/MAY/JUNE	0	0	0		

RESULTS FOR 2018-2019				
QUARTER	MEMBER GROWTH NET GOAL	MEMBER GROWTH ACTUAL	DROPPED MEMBERS ACTUAL (including transfers)	
JULY/AUG/SEPT	5	19	32	
OCT/NOV/DEC	3	19	35	
JAN/FEB/MAR	18	31	30	
APR/MAY/JUNE	-5	0	0	

GOALS AND ACTUAL NEW CLUBS CUMULATIVE







- ■ - MEMBER GROWTH NET GOAL	
- ● - MEMBER GROWTH ACTUAL	
- ▲ - LAST YEAR MEMBERSHIP ACTUAL	

979 (67.61%)

469 (32.39%)

DROPPED CLUBS: 1	
DROPPED MEMBERS	
DECEASED	25
CLUB CANCELLED	10
OTHER	61
TOTAL	96

28 CLUBS OF 55 ADDED 1 OR MORE	GENDER DIST	TRIBUTION
NEW MEMBERS	MALE	979 (67.61%
	FEMALE	469 (32.39%
	Women Percentag	ge Fiscal Year Goal: 33%

CLICK HERE FOR CUMULATIVE	TOTAL FAMILY UNIT MEMBERS
MEMBERSHIP DATA	FAMILY MEMBERS PAYING HALF
	DUES

352

178